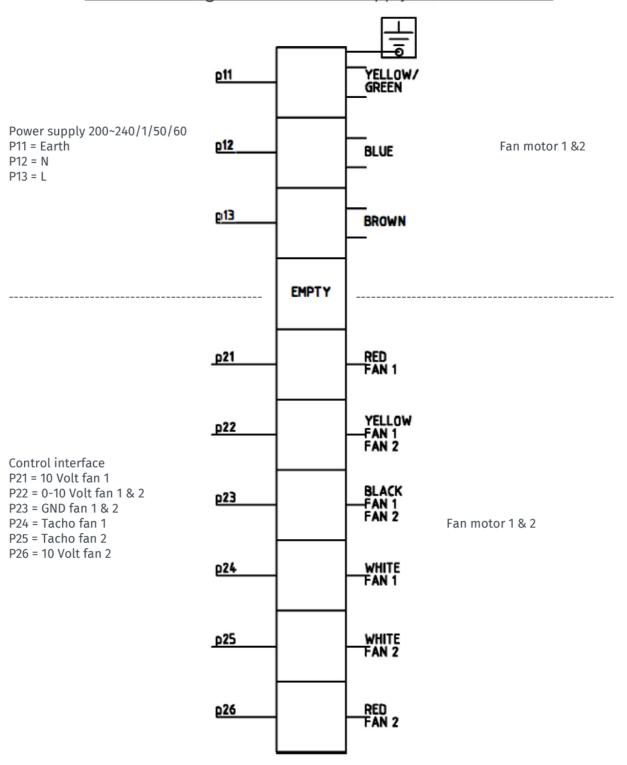


ITF-EC INDUCTION THRUST FANS

WIRING DIAGRAM

Attachment: Technical Specifications Sheet. EC-ITF

A. Connection diagram OTB - Power supply/Control Interface



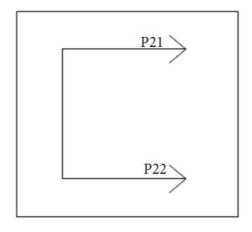


ITF-EC INDUCTION THRUST FANS

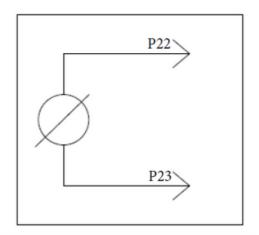
WIRING DIAGRAM

B. <u>Airflow control settings OTB - control interface</u>

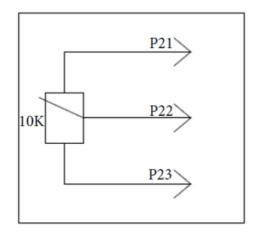
a. Maximum airflow



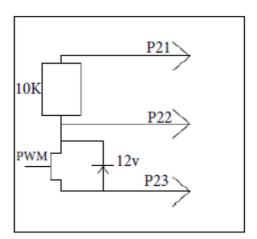
b. Airflow setting by 1-10 Voltdc setting



c. Airflow setting by potentionmeter



d. Airflow setting by PWM signal



e. Tacho P24 - Fan 1 P25 - Fan 2

C. Technical data.

Fan unit weight	16 kg	IP class:	54
n [min ⁻¹]:	2.740	Ins CL:	B, S1
P [Kw]	0,3	Operation temp:	-20~60ºC
I nom. [A]	2,6		

U [V]/ph/F [Hz] 200~240/1/50/60